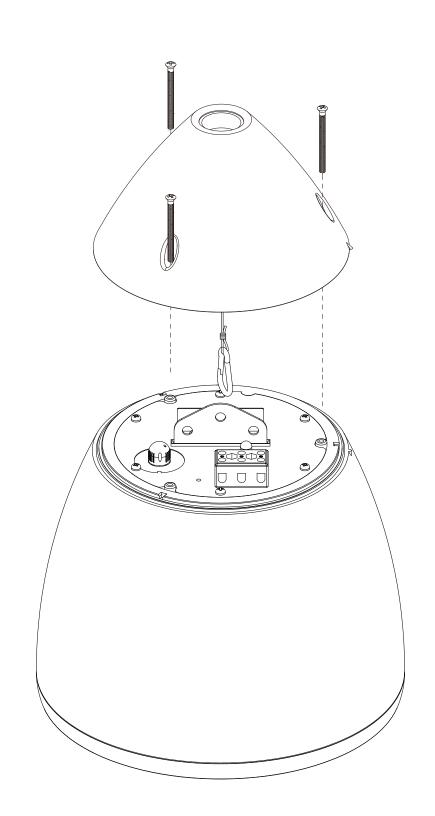
INSTALLATION GUIDE



Introduction

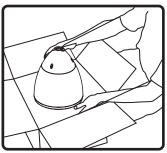
Thank you for purchasing ITZA speaker. We take pride in our product and are committed to provide years of entertainment pleasure. ITZA-PD series is a 70/100V music distributed-line system offering a superb sound quality. This booklet covers the necessary information for an intuitively easy installation guide.



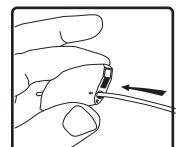
Box contents

- 1 Speaker
- 1 Cover Plate w/ 3 screws
- 1 Hanging kit

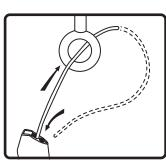
Installation



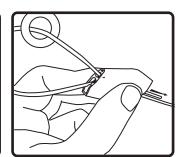
1. Unpack speaker and Gripple cable mounting hardware.



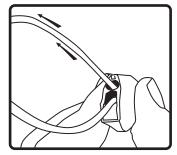
2.Thread hanging or safety cable through Gripple cable mechanisms as shown.



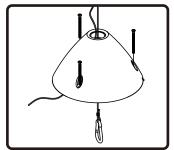
3. Attach the hanging cable by securing it and safety cable to structure as shown.



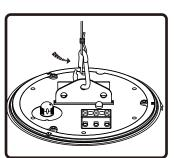
4. Thread cable end(s) through Gripple cable mechanisms as shown.



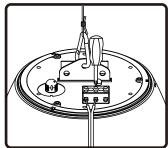
5. Adjust speaker hanging height with Gripple cable mechanism. Pull to tighten & press button on Gripple cable as shown to loosen or adjust.



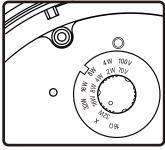
6. Slide cover plate over hanging and safety cables and run signal wire through center hole.



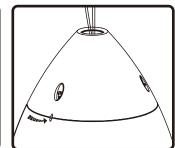
7. Attach snap hook by inserting one end through the hold on mounting bracket.



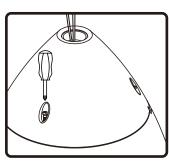
8. Connect signal wires to (+) and (-) inputs.




9. Select desired tap position. Switch is preset to maximum 70V (100V) mode.



10. Place cover plate onto top of speaker and slightly rotate until alignment indicators meet.



11. Tighten all three (3) screws to lock cover plate in place.



12. Done.

Limited Lifetime Warranty

ITZA warrants to the original retail purchaser only that this ITZA product will be free from defects in materials and workmanship, provided the speaker was purchased from an ITZA authorized dealer. If the product is determined to be defective, except for the grille, which is warranted for ten(10) years, it will be repaired or replaced at ITZA discretion. If the product must be replaced yet it is no longer manufactured, it will be replaced with a model of equal to or greater value that is the most similar to the original. If this is the case, installing the replacement model may require mounting modifications; ITZA will not be responsible for any such related costs.

Requirements and Warranty Coverage

This warranty may not be valid if the product was purchased through an unauthorized dealer. This warranty only applies to the individual that made the original purchase, and it cannot be applied to other purchases. The purchaser must be prepared to provide proof of purchase (receipt). This warranty will not be valid if the identifying number or serial number has been removed, defaced, or altered. This warranty does not cover the following:

- Accidental damage
- Damage caused by abuse or misuse
- Damage caused by attempted repairs/modifications by anyone other than ITZA or an authorized dealer
- Damage caused by improper installation
- Normal wear, maintenance, and environmental issues
- Damage caused by voltage inputs in excess of the rated maximum of the unit
- Damage inflicted during the return shipment



WWW.ITZAUDIO.COM